### BALKRISHNA INDUSTRIES LTD

**Investor Presentation** 



February'2023

#### Safe Harbor



This presentation and the accompanying slides (the "Presentation"), which have been prepared by **Balkrishna Industries Limited** (the "Company"), have been prepared solely for information purposes and do not constitute any offer, recommendation or invitation to purchase or subscribe for any securities, and shall not form the basis or be relied on in connection with any contract or binding commitment whatsoever. No offering of securities of the Company will be made except by means of a statutory offering document containing detailed information about the Company.

This Presentation has been prepared by the Company based on information and data which the Company considers reliable, but the Company makes no representation or warranty, express or implied, whatsoever, and no reliance shall be placed on, the truth, accuracy, completeness, fairness and reasonableness of the contents of this Presentation. This Presentation may not be all inclusive and may not contain all of the information that you may consider material. Any liability in respect of the contents of, or any omission from, this Presentation is expressly excluded.

Certain matters discussed in this Presentation may contain statements regarding the Company's market opportunity and business prospects that are individually and collectively forward-looking statements. Such forward-looking statements are not guarantees of future performance and are subject to known and unknown risks, uncertainties and assumptions that are difficult to predict. These risks and uncertainties include, but are not limited to, the performance of the Indian economy and of the economies of various international markets, the performance of the tire industry in India and world-wide, competition, the company's ability to successfully implement its strategy, the Company's future levels of growth and expansion, technological implementation, changes and advancements, changes in revenue, income or cash flows, the Company's market preferences and its exposure to market risks, as well as other risks. The Company's actual results, levels of activity, performance or achievements could differ materially and adversely from results expressed in or implied by this Presentation. The Company assumes no obligation to update any forward-looking information contained in this Presentation. Any forward-looking statements and projections made by third parties included in this Presentation are not adopted by the Company and the Company is not responsible for such third party statements and projections.






#### **YEARS OF GROWTH**



### **Performance Snapshot – Q3FY23**







Declared 3rd interim Dividend of Rs. 4/- per equity share

### **Management Commentary**



Currently, experiencing channel inventory clearance in end markets. The distribution channel across global markets had excess inventory not only in OHT segment but other tire segments as well.

Along with this, the slow lowering of raw material prices and improvement in delivery timelines owing to better availability of containers has led to slower ordering cycle by the channel.

The end demand is still holding up, but the channel issues of ordering continue to impact the volumes.

As expected Q3 volumes were 66,480 MT.

The Company continues to face challenges of de-stocking in Q4 however the intensity of the situation is receding on month-on-month basis.

The situation has been relatively better in North America however recession fears continue to impact demand.

India continues to be stable supported by better economic environment.

The freight cost correction witnessed in the last few months has led to improvement in margins which is reflected in freight costs which now stand at  $\sim$ 9% of sales in Q3.

Expect further benefits on account of freight to reflect in Q4 and fully in Q1FY24.

The Company has lowered the surcharge to end customers on account of freight and the same is reflected in our ASP which has moved down ~6% on QoQ basis.

The aspect which impacted margins negatively and almost negated the impact of freight costs were raw material costs. While raw material prices have corrected, the Company not fully enjoy the benefits due to high-cost raw material inventory in the system.

Further, lower volumes clocked in Q3 led to lower absorption of fixed costs as against the expectation of higher volumes built in at the start of the financial year.

Lower Raw material and freight costs, better hedge rate, better end market situation gives hope for a margin recovery in FY24.

### **Capex Status**





Carbon Black and Captive Power Plant

- Commissioned 55,000 MTPA Carbon Black capacity along with Power Plant
- The Project of advanced carbon material for 30,000 MTPA is proceeding as per schedule
- Project Capex cost Rs. 650cr



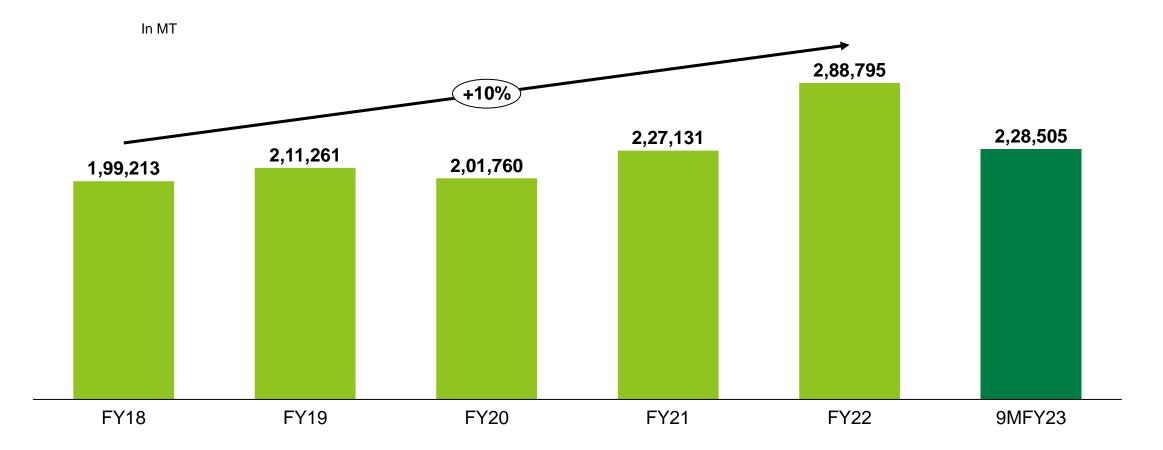
Waluj Brownfield Capex

- The Board had earlier intended to replace the OLD Waluj plant by the newly commissioned Greenfield Plant, but given the subsequent business outlook, it was decided to continue operations at both the plants along with modernization of the Old Plant
- In November 2022, the Board of Directors decided to revert to its earlier decision of ceasing operations at the old plant. The earlier approved capex of Rs. 350 crores for modernization of the old plant will now be utillised at the new plant site to bring in economies of scale
- Execution of this brownfield project has commenced and is expected to be completed as per schedule. The Waluj location will accordingly have an overall capacity of 55,000 MTPA at a single site

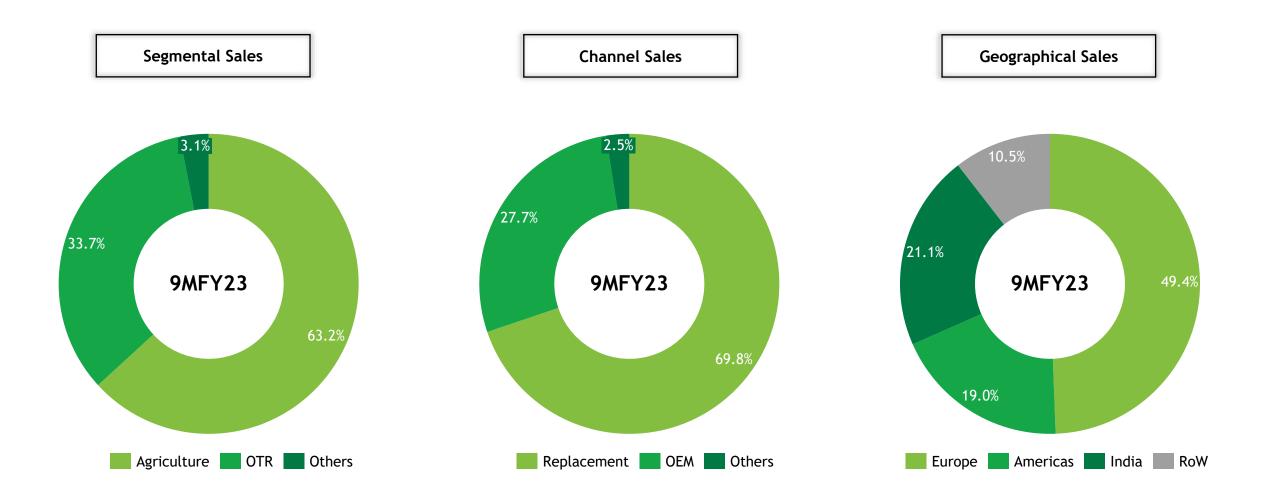
The current achievable capacity is 335,000 MTPA and will increase back to 360,000 MTPA by H1FY24 post commissioning of the Waluj brownfield project

#### Sales Volume Profile – 9MFY23









#### **Profit & Loss**

- 1	
- 1	

Particulars (Ps in (r)	Standalone						
Particulars (Rs in Cr)	Q3FY23	Q3FY22	YoY	9MFY23	9MFY22	YoY	FY22
Sales (MT)	66,480	70,320	-5%	228,505	211,676	8%	288,795
Revenue from Operations	2,142	2,030		7,493	5,893		8,267
Realized Gain on Foreign Exchange	73	49		255	94		152
Total Income	2,215	2,079	7%	7,748	5,987	29%	8,419
Raw Material	1,109	1,015		3,743	2,890		4,034
(Increase) / Decrease in Stock	28	-49		33	-214		-255
Employee Expenses	100	97		309	291		380
Other Expenses	554	510		2,128	1,415		2,078
EBITDA	423	507	-17%	1,534	1,606	-4%	2,182
EBITDA Margin	19.1%	24.4%		19.8%	26.8%		25.9%
Other Income	43	31		86	133		185
Unrealized Gain / (Loss)	-166	17		-91	60		39
Interest & Finance Charges	14	2		21	6		8
Depreciation	145	115		405	327		444
Profit Before Tax	142	439	-68%	1,103	1,466	-25%	1,954
Tax	42	110		280	429		544
Profit After Tax	100	329	-70%	823	1,037	-21%	1,411
PAT Margin	4.5%	15.8%		10.6%	17.3%		16.8%

 Average Hedge rate for Q3FY23 was Rs. 85 versus average custom rate (used for invoicing) of Rs. 81 leading to Realized gain on foreign exchange of Rs. 73 crores

 Euro rate as on 31<sup>st</sup> December 2022 was ~Rs. 88 versus ~Rs. 80 as on 30<sup>th</sup> September 2022, leading to M2M loss on Foreign currency borrowings during Q3FY23 to the tune of Rs. 166cr

### **Net Forex Gain/(Loss)**



Particulars (Rs in Cr)	Q3FY23	Q3FY22	9MFY23	9MFY22
Foreign Exchange Fluctuation on Sales	73	49	255	94
Foreign Exchange Fluctuation on Others	6	14	35	36
Total Realised Gain/(Loss) - A	78	64	289	130
Total Unrealized Gain/(Loss) - B	-166	17	-91	60
Net Forex Gain/(Loss) = A + B	-88	80	198	190

#### **Balance Sheet**



Particulars (Rs. Cr.)	Sep'22	Mar'22
ASSETS		
Non-current assets	7,839	7,054
Property, Plant and Equipment	4,644	3,906
Capital work-in-progress	1,281	1,258
Investment Property	71	79
Other Tangible Assets	0	0
Financial Assets		
(i) Investments	1,214	1,213
(ii) Other Financial Assets	215	83
Income Tax Assets (Net)	-	8
Other non-current assets	414	506
Current assets	4,471	3,803
Inventories	1,676	1,639
Financial Assets		
(i)Investments	651	685
(ii) Trade Receivables	1,395	1,098
(iii) Cash and cash equivalents	206	29
(iv) Bank Balances other than (iii) above	7	6
(v) Loans	4	3
(vi) Others	192	65
Other Current Assets	340	277
TOTAL	12,310	10,857

Particulars (Rs. Cr.)	Sep'22	Mar'22
EQUITY AND LIABILITIES		
EQUITY	7,630	6,925
Equity Share Capital	39	39
Other Equity	7,591	6,886
Non-Current Liabilities	1,258	807
Financial Liabilities		
(i)Borrowings	837	501
(i)Other Financial Liabilities	0	0
Provisions	59	24
Deferred Tax Liabilities (Net)	297	251
Other Non-Current Liabilities	66	31
Current liabilities	3,423	3,126
Financial Liabilities		
(i) Borrowings	2,253	1,942
(ii) Trade Payables	707	808
(iii) Other Financial Liabilities	150	120
Other Current Liabilities	256	251
Provisions	4	4
Tax Liabilities	53	-
TOTAL	12,310	10,857

All Figures on Standalone basis

#### **Cash Flow**



Particulars (Rs. Cr.)	H1FY23	FY22
Operating profit before working capital changes	1,114	2,163
Changes in working capital	-483	-825
Cash generated from operations	631	1,339
Direct taxes paid (net of refund) and others	-177	-457
Net Cash from Operating Activities	454	881
Net Cash from Investing Activities	-826	-1,889
Net Cash from Financing Activities	548	1,003
Net Change in cash and cash equivalents	177	-5

#### **Resilient Business Model**







(D)

Diversified Product Portfolio, spread across Agriculture,

Gross Cash and Cash equivalents of Rs. 2,082 Cr as on

Industrial, Construction, Earthmoving, Mining, Port, Lawn and Garden and ATV tires



Self Reliant in Carbon Black along with Multiple sourcing arrangements for other Raw Materials



Ongoing Capex

31<sup>st</sup> December, 2022

BKT has built a resilient business model and is confident to withstand the near-term challenges to emerge stronger with a higher global market share

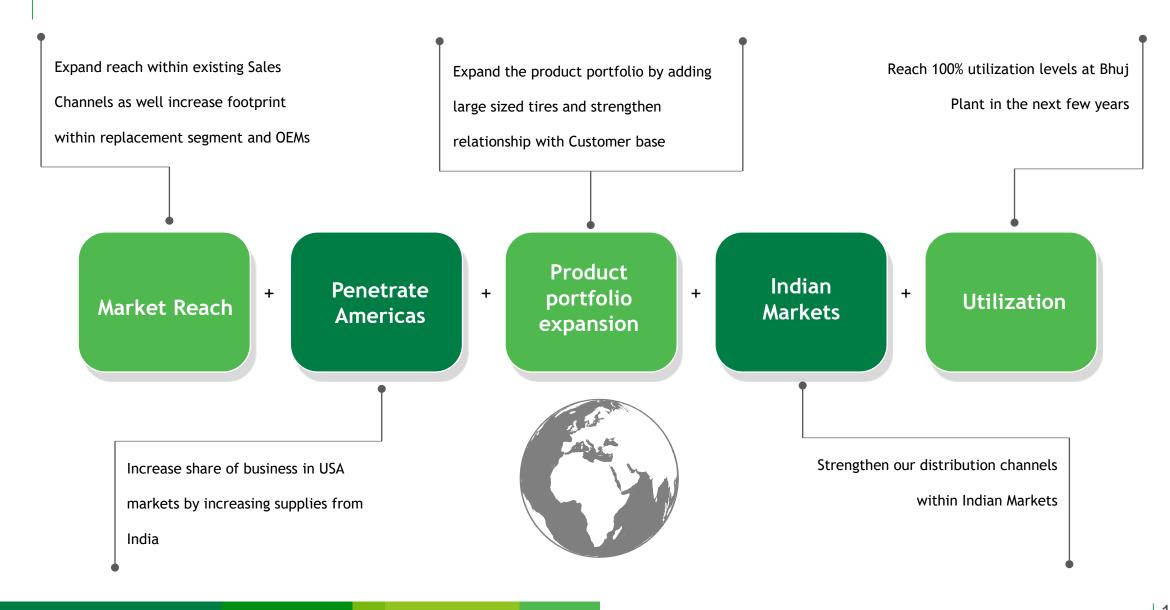






#### **Our Focus Area**





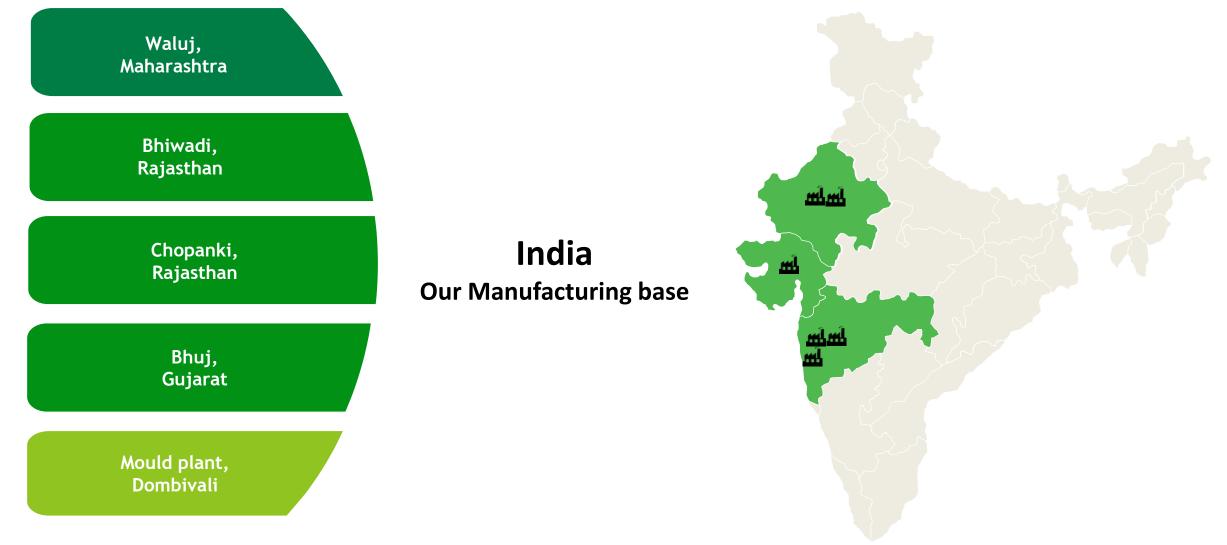
#### **To Serve Global OEMs...**





The Brand Names and logos mentioned are the property of their respective owners and are used here for identification purposes only

### With India Production and Global Sales



Note - Maps not to scale. All data, information, and maps are provided "as is" without warranty or any representation of accuracy, timeliness or completeness

#### Balkrishna Industries – A Snapshot



#### **GROWING TOGETHER**



#### Leading 'Off-Highway Tire" Exporter

BKT is India's Leading player in the Global 'Off Highway Tire (OHT)' Market

Wide and comprehensive product portfolio

Deep understanding of OHT market has led to capabilities to manufacture over 3,200 SKUs

#### Capacities

The current achievable capacity is 335,000 MTPA and will increase back to 360,000MTPA by H1FY24 post commissioning of the waluj brownfield project

#### Global reach

Sales to over 160 countries through Distribution network in Americas, Europe, India and Rest of the World

#### Strong OEM Presence

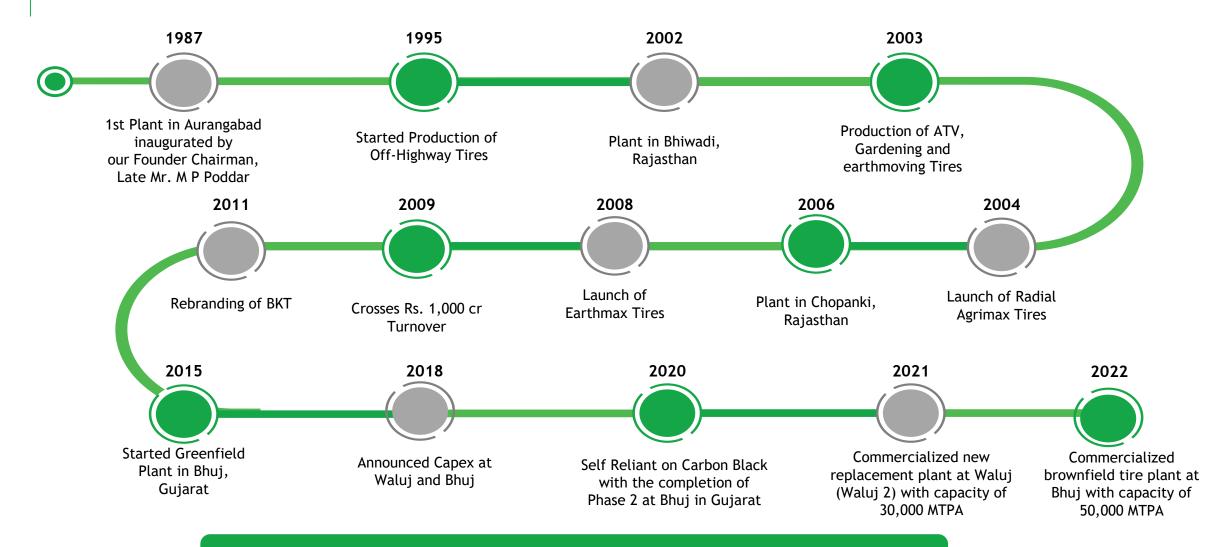
Strong Partnerships with Global OEM's a testimony of our Brand Acceptance & Performance

#### **Experienced Management Team**

Experienced Management Teams across business divisions and verticals

### **Our Strong Evolution**





India's Largest Off-Highway Tire Manufacturer

#### **Business Practices Driving our Long-Term Sustainability**



**GROWING TOGETHER** 





To ensure energy efficiency Initiated use of 'Green Energy' - installing 5MW windmills and 2 MW solar power plants for our greenfield projects

٠

Environment



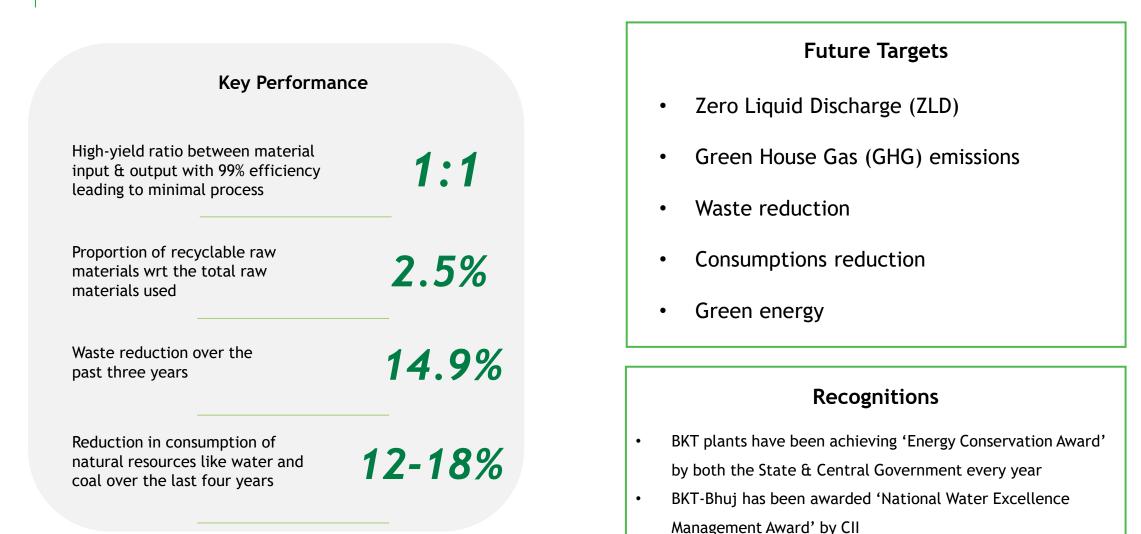
- Controlled emissions through electrostatic precipitators in boilers and discharge through appropriate effluent treatment plants
- Replacing existing coal fired boilers with 'gas fired boilers
- Planted approximately 1,00,000 trees in and around Bhuj plant

#### Waste Management



- Implemented disciplined waste management system for systematic collection of scrap and safe storage/disposal and re-use of wastes
- Promoted industrial recycling of waste like reclaim rubber, crumb powder and rubberised friction compound

### Outcomes of our Sustainability Process



21

#### 22

# Promoting Education, Health & Rural Development



Our Endeavour is to improve the lives of children and adults, and our mission is to ensure health with dignity to every underprivileged children and adult

GROWING TOGETHER

## BKT – A Strong Global Brand from INDIA



#### **Strengthening BKT Brand : Americas**





BKT is the Official and Exclusive Tire manufacturer of MONSTER JAM and its fleet of Monster Trucks -Monster Jam is a top sporting event in America

#### **Strengthening BKT Brand : Canada**







BKT Continental Cup - Curling: BKT is the Title Sponsor of Continental Cup

### Strengthening BKT Brand: Spain, Europe






BKT is the Official Global Partner for the Spanish Football League "La Liga"

#### Strengthening BKT Brand: Italy, Europe







#### BKT is the Title Sponsor for the ITALIAN SERIE 'B' FOOTBALL CHAMPIONSHIP - THE NEWBORN - "SERIE BKT"

### Strengthening BKT Brand: France, Europe





**GROWING TOGETHER** 

BKT is the Sponsor for the "LIGUE de Football Professionel (LFP)" in France

#### Strengthening BKT Brand: France, Europe





BKT Is Official Tire Supplier for Rugby World Cup France 2023

#### **RUGBY CHAMPIONSHIP**






BKT is associated with United Rugby Championship

#### **Strengthening BKT Brand : EUROPE**





Premium Partner of EUROLEAGUE BASKETBALL

Strengthening BKT Brand : Tractor of the year (TotY) - EUROPE





Team of expert journalists in agricultural mechanization, assign the Tractor of the Year (TotY) award to the 'Best European Tractor'

#### **Strengthening BKT Brand : Australia**











**GROWING TOGETHER** 

OFFICIAL OFF-HIGHWAY TIRE PARTNER OF THE KFC BBL

BKT is the Official "OFF-HIGHWAY TIRE PARTNER" for KFC BIG BASH LEAGUE (THE AUSTRALIAN CRICKET LEAGUE)



The Brand Names and logos mentioned are the property of their respective owners and are used here for identification purposes only

### **Strengthening BKT Brand : India**



**GROWING TOGETHER** 



Click here for the BKT Video

Ranveer Singh is the Brand Ambassador of BKT



# Thank You



**Investor Relations Advisor** 



Strategic Growth Advisors Pvt. Ltd. CIN - U74140MH2010PTC204285 Mr. Shogun Jain shogun.jain@sgapl.net +91 77383 77756 www.sgapl.net

All images, texts and graphics contained in this document are the copyright of BKT. Permission to print hard copies of this material and to share it with interested people is granted unless otherwise provided by the Author of the document. It is forbidden to extract parts of the presentation without the express consent of the author. Balkrishna Industries Limited (BKT) cannot be held responsible for any incorrect data contained in this document. Any other form of reproduction, electronic or otherwise, as well as the application of any changes, partially or entirely, to images, texts, graphs and data is strictly prohibited without prior written permission from BKT. Balkrishna Industries Limited (BKT) reserves itself the right to alter any details contained in the document without prior notice.