

Q3FY15 Result Update February 2015



Safe Harbor



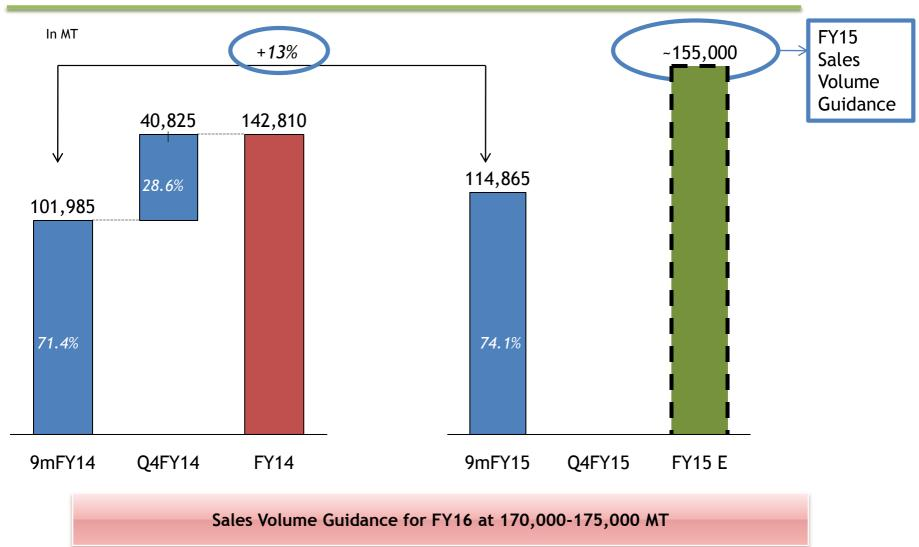
This presentation and the accompanying slides (the "Presentation"), which have been prepared by Balkrishna Industries Limited (the "Company"), have been prepared solely for information purposes and do not constitute any offer, recommendation or invitation to purchase or subscribe for any securities, and shall not form the basis or be relied on in connection with any contract or binding commitment whatsoever. No offering of securities of the Company will be made except by means of a statutory offering document containing detailed information about the Company.

This Presentation has been prepared by the Company based on information and data which the Company considers reliable, but the Company makes no representation or warranty, express or implied, whatsoever, and no reliance shall be placed on, the truth, accuracy, completeness, fairness and reasonableness of the contents of this Presentation. This Presentation may not be all inclusive and may not contain all of the information that you may consider material. Any liability in respect of the contents of, or any omission from, this Presentation is expressly excluded.

Certain matters discussed in this Presentation may contain statements regarding the Company's market opportunity and business prospects that are individually and collectively forward-looking statements. Such forwardlooking statements are not guarantees of future performance and are subject to known and unknown risks, uncertainties and assumptions that are difficult to predict. These risks and uncertainties include, but are not limited to, the performance of the Indian economy and of the economies of various international markets, the performance of the tyre industry in India and world-wide, competition, the company's ability to successfully implement its strategy, the Company's future levels of growth and expansion, technological implementation, changes and advancements, changes in revenue, income or cash flows, the Company's market preferences and its exposure to market risks, as well as other risks. The Company's actual results, levels of activity, performance or achievements could differ materially and adversely from results expressed in or implied by this Presentation. The Company assumes no obligation to update any forward-looking information contained in this Presentation. Any forward-looking statements and projections made by third parties included in this Presentation are not adopted by the Company and the Company is not responsible for such third party statements and projections.

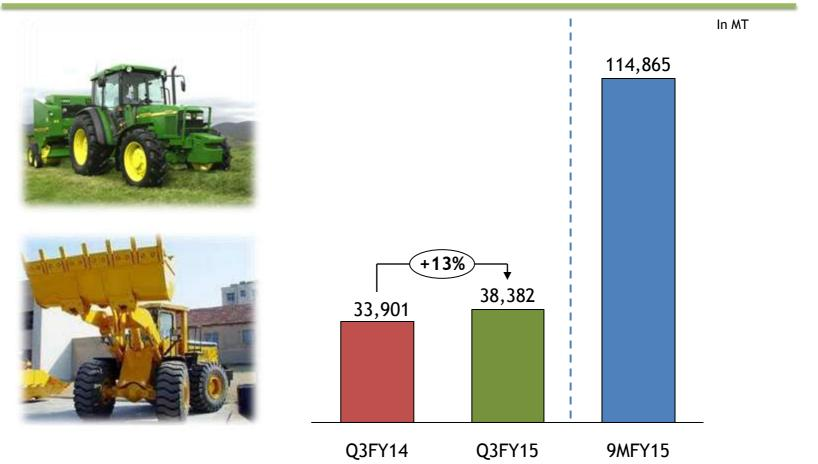


Stable Performance





Quarterly Volume Performance



Financial Highlights Standalone Tire Business




Rs.Crs	Q3FY15	Q3FY14	YoY %	9MFY15	9MFY14	YoY%	FY14
Sales (MT)	38,382	33,901	13%	114,865	101,985	13%	142,810
Net Sales	913	867		2,734	2,505		3,536
Other Operating Income	10	17		29	35		41
Revenue	922	884	4%	2,763	2,540	9 %	3,577
Raw Material	450	400		1,423	1,216		1,718
(Increase) / Decrease in Stock	10	10		(15)	21		3
Employee Expenses	48	36		140	98		139
Power & Fuel	33	29		98	84		117
Net Exchange Difference Loss/(Gain)	(61)	36		(117)	53		91
Other Expenses	177	144		522	442		615
EBITDA	265	229	16%	711	626	14%	894
EBITDA Margin	28.7%	25.9%		25.7%	24.6%		25.0%
Other Income	3	5		5	11		14
Interest & Finance Charges	9	6		34	16		25
Net (Gain)/Loss on Foreign Currency transactions & translation	1	0		3	2		0
Depreciation	65	43		181	117		165
PBT	193	186		499	502		718
Tax	62	62		162	168		229
РАТ	131	124	6 %	337	334	1%	488
PAT Margin	14.2%	14.0%		12.2%	13.2%		13.7%
Cash PAT	196	167	18%	518	451	15%	653
Cash PAT Margin	21.2%	18.9%		18.7%	17.8%		18.2%

Previous period figures have been regrouped/reclassified as per revised Schedule VI, wherever necessary



Debt Management



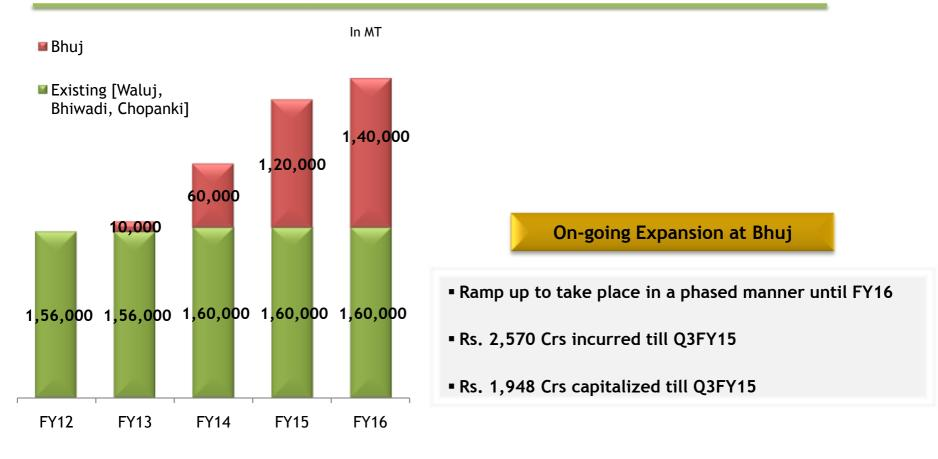
Total Long Cash & Cash Net Debt Term Debt Equivalents*

Sufficient funds available to meet Debt repayment obligations and Interest payments

* Includes monies invested in Debt Mutual Funds classified under Non Current Investments & Current Investments



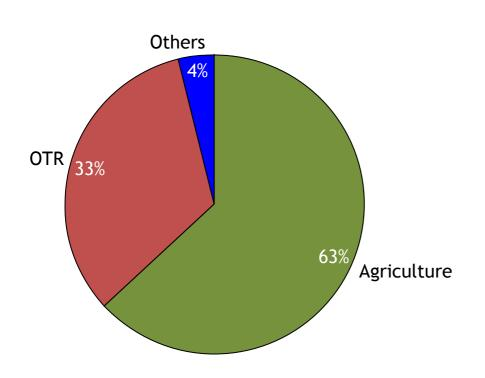
Manufacturing Capacity



Total Achievable Capacity to reach at 300,000 MT post Bhuj expansion



Segmental Breakup - 9MFY15



Agriculture

Tractors, Trailers & other Farm equipments

OTR

Industrial, Construction, Earth Moving & Mining equipments

Others

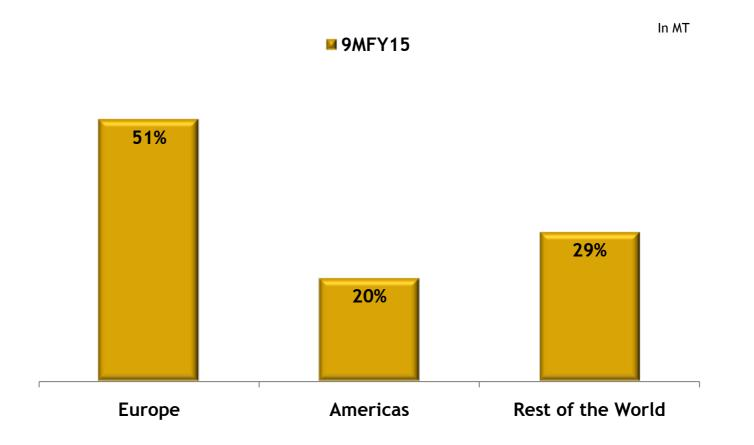
All Terrain Vehicles, Lawn &

Garden vehicles

One stop shop for Off-Highway Tires

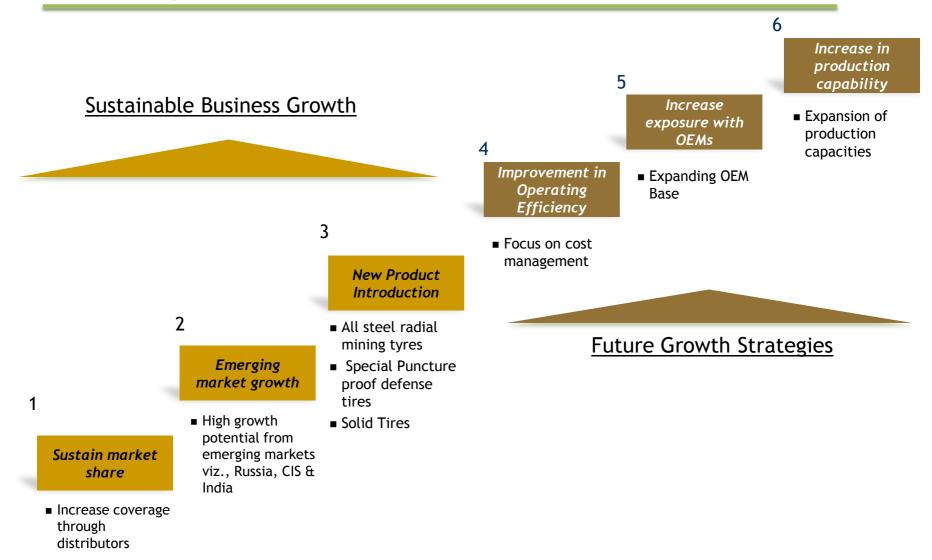


Presence in over 130 countries...





Roadmap for Future Growth





Company :

Investor Relations Advisors :

Balkrishna Industries Ltd. CIN - L99999MH1961PLC012185 Mr. B K Bansal, Director - Finance bkbansal@bkt-tires.com Strategic Growth Advisors Pvt. Ltd. CIN - U74140MH2010PTC204285 Mr. Shogun Jain / Ms. Sanjita Ghosh jshogun@sgapl.net / gsanjita@sgapl.net

www.bkt-tires.com

www.sgapl.net