



GROWING TOGETHER

Results Presentation February 2016



Safe Harbor

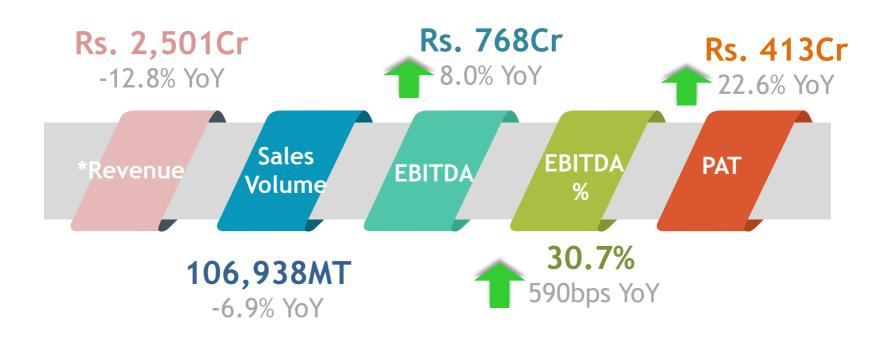
This presentation and the accompanying slides (the "**Presentation**"), which have been prepared by Balkrishna Industries Limited (the "Company"), have been prepared solely for information purposes and do not constitute any offer, recommendation or invitation to purchase or subscribe for any securities, and shall not form the basis or be relied on in connection with any contract or binding commitment whatsoever. No offering of securities of the Company will be made except by means of a statutory offering document containing detailed information about the Company.

This Presentation has been prepared by the Company based on information and data which the Company considers reliable, but the Company makes no representation or warranty, express or implied, whatsoever, and no reliance shall be placed on, the truth, accuracy, completeness, fairness and reasonableness of the contents of this Presentation. This Presentation may not be all inclusive and may not contain all of the information that you may consider material. Any liability in respect of the contents of, or any omission from, this Presentation is expressly excluded.

Certain matters discussed in this Presentation may contain statements regarding the Company's market opportunity and business prospects that are individually and collectively forward-looking statements. Such forwardlooking statements are not guarantees of future performance and are subject to known and unknown risks, uncertainties and assumptions that are difficult to predict. These risks and uncertainties include, but are not limited to, the performance of the Indian economy and of the economies of various international markets, the performance of the tire industry in India and world-wide, competition, the company's ability to successfully implement its strategy, the Company's future levels of growth and expansion, technological implementation, changes and advancements, changes in revenue, income or cash flows, the Company's market preferences and its exposure to market risks, as well as other risks. The Company's actual results, levels of activity, performance or achievements could differ materially and adversely from results expressed in or implied by this Presentation. The Company assumes no obligation to update any forward-looking information contained in this Presentation. Any forward-looking statements and projections made by third parties included in this Presentation are not adopted by the Company and the Company is not responsible for such third party statements and projections.

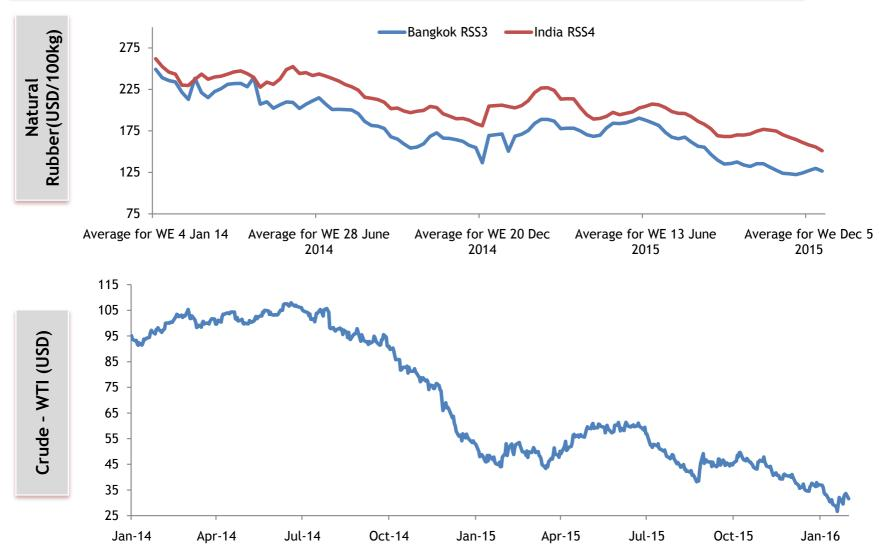


Performance Highlights - 9MFY16





Fall in Raw Material prices aiding performance





Key Highlights

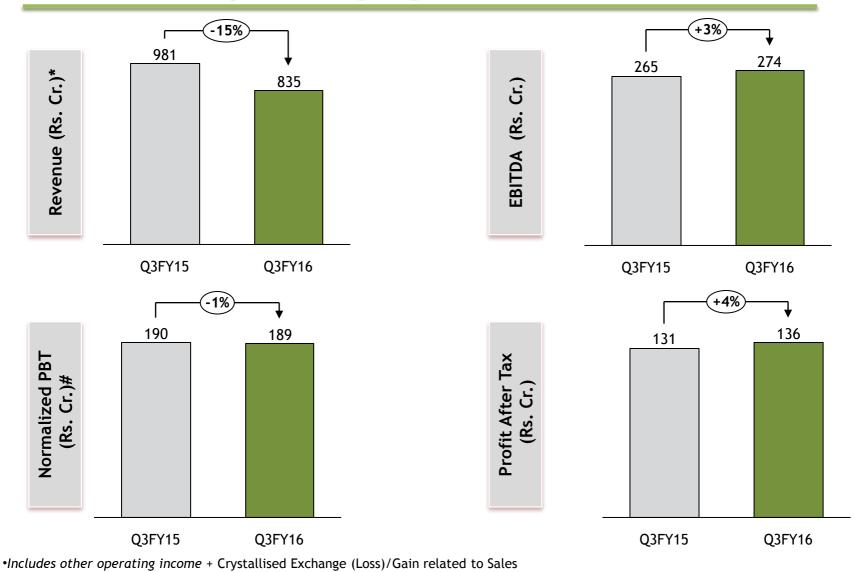
Particulars (Rs. Cr)	Q3FY16	Q3FY15	9MFY16	9MFY15	FY15
Revenue*	835	981	2,501	2,868	3,893
EBITDA	274	265	768	711	1,004
EBITDA %	32.8%	27.0%	30.7%	24.8%	25.8%
Normalized PBT #	189	190	531	493	721
Normalized PBT %	22.6%	19.4%	21.2%	17.2%	18.5%
PAT	136	131	413	337	498
Volume (MT)	35,169	38,382	106,938	114,865	154,156
Net Long Term Debt/Equity	0.18x	0.47x	0.18x	0.47x	0.49x

Challenging Demand environments seen across all Geographies

•Includes other operating income + Crystallised Exchange (Loss)/Gain related to Sales •# Normalized PBT excludes Other Income



Financial Snapshot Highlights - Q3FY16

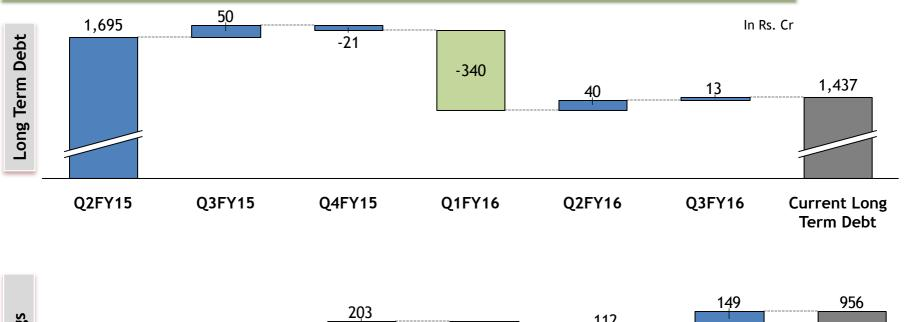


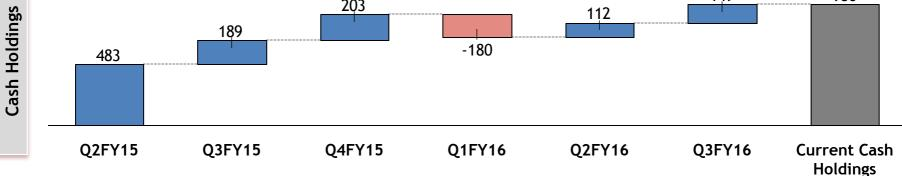
•# Normalized PBT excludes Other Income

6



Net Long Term Debt to Equity at 0.18x

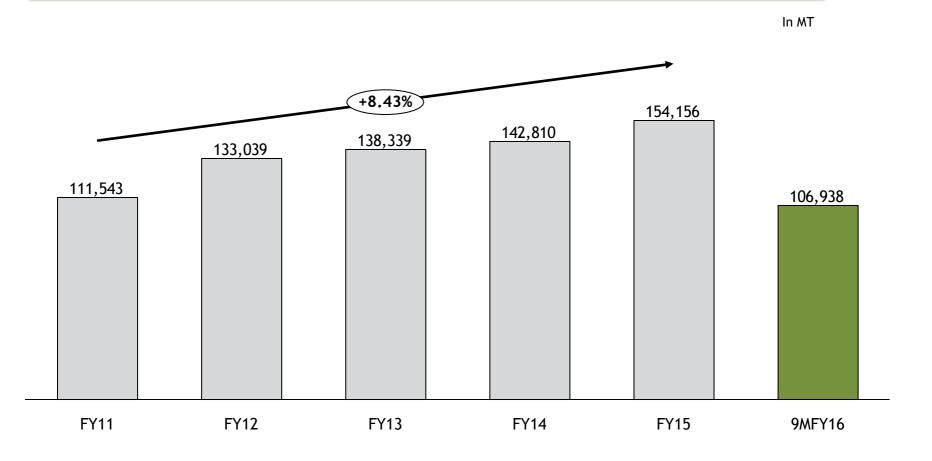




Net Long Term Debt to Equity improved from 0.58x in September 2014 to 0.18x December 2015. BKT will be Long Term Debt free by FY19



Sales Performance

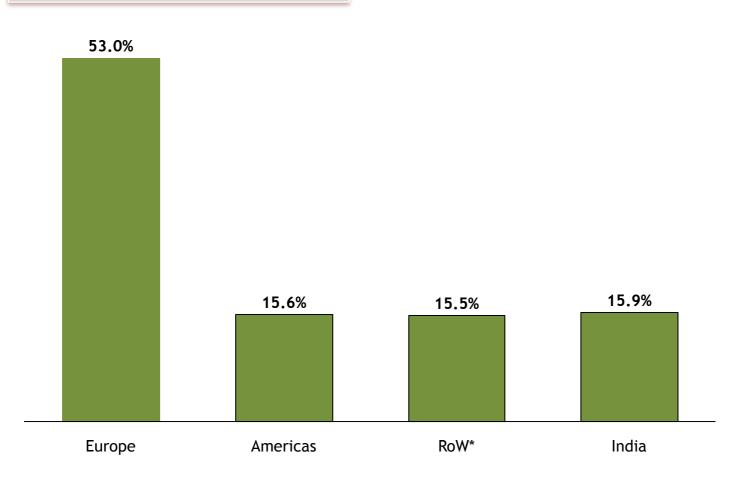


Achieved sustainable sales growth despite challenging Global environment



Geographical Performance

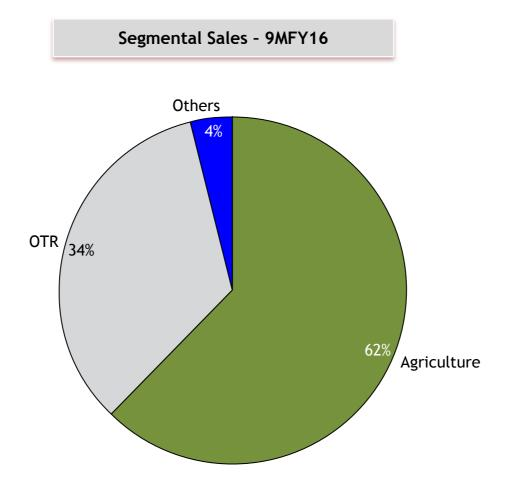
Geographical Sales - 9MFY16



* RoW - Rest of the World includes Middle East, Asia (excl India), Africa, Australia & New Zealand

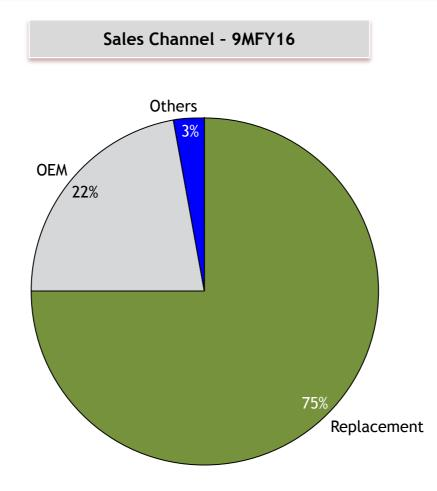


Segmental Performance





Channel wise Performance





Financial Highlights





Financial Highlights - 9MFY16

Particulars in Rs.Crs	Q3 FY16	Q3 FY15	YoY %	9M FY16	9M FY15	YoY%	FY15
Sales (MT)	35,169	38,382	-8%	106,938	114,865	-7%	1,54,156
Net Sales	739	913		2,338	2,734		3,606
Other Operating Income	11	10		24	29		33
Crystallised Exchange (Loss)/Gain related to Sales	86	58		139	105		253
Total Sales Revenue	835	981	-15%	2,501	2,868	-13%	3,893
Raw Material	314	448		1,020	1,417		1,860
(Increase) / Decrease in Stock	16	12		26	-9		16
Employee Expenses	48	48		148	140		187
Other Expenses	183	208		539	608		826
EBITDA	274	265	3%	768	711	8%	1,004
EBITDA Margin	32.8%	27.0%		30.7%	24.8%		25. 8 %
Other Income	11	3		73	5		11
Interest & Finance Charges	9	11		26	37		45
Depreciation	76	65		211	181		238
РВТ	200	193		604	499		732
Tax	64	62		192	162		234
РАТ	136	131	4%	413	337	23%	498
PAT Margin	16.3%	13.4%		16.5%	11.7%		12.8%
Cash PAT	212	196	8%	623	518	20%	736
Cash PAT Margin	25.4%	20.0%		24.9 %	18.1%		18.9%



Balance-Sheet as on 30th September, 2015

Rs. Crs.	Sep-15	Mar-15	Rs. Crs.	Sep-15	Mar-15
Shareholder's Fund	2,568	2,292	Non-current assets	3,283	3,275
Share capital	19	19	19 Fixed assets		3,049
Reserves & Surplus	2,549	2,273	3 Long-term loans and advances		168
Non-current liabilities	1,041	1,549	Non-current investments		58
Long term borrowings	825	1,359	Current assets	1,874	2,040
Deferred Tax Liabilities (net)	214	189	Current Investments	778	387
Other non-current liabilities	2	1	Inventories	428	392
Current liabilities	1,548	1,474	Trade receivables	403	602
Short term borrowings	578	633	Cash and bank balances	25	431
Trade Payables	283	380	Short-term loans and advances	239	227
Other current liabilities	687	461	Other current assets	1	1
Total Liabilities	5,157	5,315	Total Assets	5,157	5,315



Applications of our Tires





OTR Tires

Load Haul Dump

Underground Mining

Container Handler



For further information, please contact:
--

Company :

Investor Relations Advisors :

Balkrishna Industries Ltd. CIN - L99999MH1961PLC012185 Mr. B K Bansal, Director - Finance <u>bkbansal@bkt-tires.com</u> Strategic Growth Advisors Pvt. Ltd. CIN - U74140MH2010PTC204285 Mr. Shogun Jain / Ms. Sanjita Ghosh jshogun@sgapl.net / gsanjita@sgapl.net +91 77383 77756 / +91 77383 59389

www.bkt-tires.com

www.sgapl.net