BALKRISHNA INDUSTRIES LTD

Investor Presentation - August 2021



Safe Harbor




This presentation and the accompanying slides (the "Presentation"), which have been prepared by **Balkrishna Industries Limited** (the "Company"), have been prepared solely for information purposes and do not constitute any offer, recommendation or invitation to purchase or subscribe for any securities, and shall not form the basis or be relied on in connection with any contract or binding commitment whatsoever. No offering of securities of the Company will be made except by means of a statutory offering document containing detailed information about the Company.

This Presentation has been prepared by the Company based on information and data which the Company considers reliable, but the Company makes no representation or warranty, express or implied, whatsoever, and no reliance shall be placed on, the truth, accuracy, completeness, fairness and reasonableness of the contents of this Presentation. This Presentation may not be all inclusive and may not contain all of the information that you may consider material. Any liability in respect of the contents of, or any omission from, this Presentation is expressly excluded.

Certain matters discussed in this Presentation may contain statements regarding the Company's market opportunity and business prospects that are individually and collectively forward-looking statements. Such forward-looking statements are not guarantees of future performance and are subject to known and unknown risks, uncertainties and assumptions that are difficult to predict. These risks and uncertainties include, but are not limited to, the performance of the Indian economy and of the economies of various international markets, the performance of the tire industry in India and world-wide, competition, the company's ability to successfully implement its strategy, the Company's future levels of growth and expansion, technological implementation, changes and advancements, changes in revenue, income or cash flows, the Company's market preferences and its exposure to market risks, as well as other risks. The Company's actual results, levels of activity, performance or achievements could differ materially and adversely from results expressed in or implied by this Presentation. The Company assumes no obligation to update any forward-looking information contained in this Presentation. Any forward-looking statements and projections made by third parties included in this Presentation are not adopted by the Company and the Company is not responsible for such third party statements and projections.

Performance Snapshot – Q1FY22





Declared 1st Interim Dividend of Rs. 4/- per equity share

Management Commentary



Continue to witness strong demand tailwinds across geographies and segments. This is visible in our sales volume numbers where we have clocked 68,608 MT for Q1FY22 which is our highest quarterly sales volumes

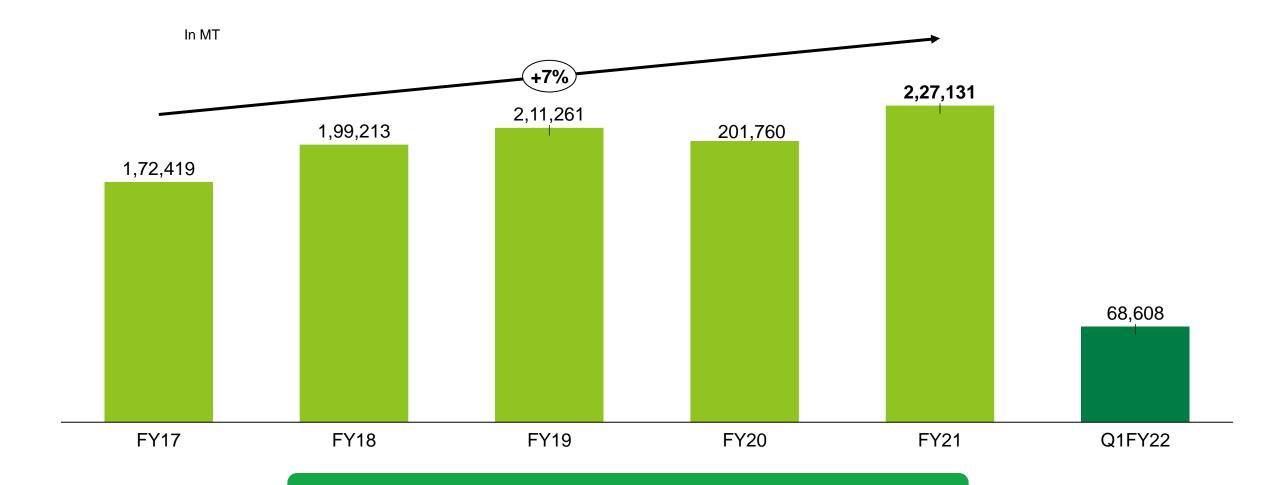
Expect this momentum to continue as economic activity is in an uptrend and Government's world over are creating infrastructure. Further end prices of commodities and agriculture produce continues to be robust thereby giving strong support to our sector

While on the demand front we remain positive, the raw material scenario is very challenging. All raw material prices are on an uptrend and this will impact our margin profile for the next few months. Further the logistics costs have gone up significantly across routes and we believe it could continue to be at similar levels through the current fiscal

In view of these cost pressures, we have been taking price hikes of our products in end markets on a quarterly basis. We are confident that we will be able to maintain 28-30% EBITDA margin on long term sustainable basis

Sales Volume Profile – Q1FY22



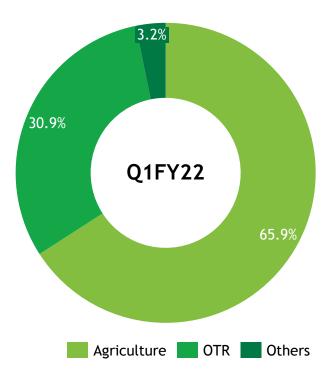


Highest ever Quarterly Sales Volume in Q1FY22

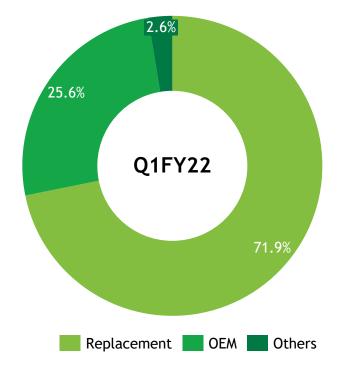
Volume Profile



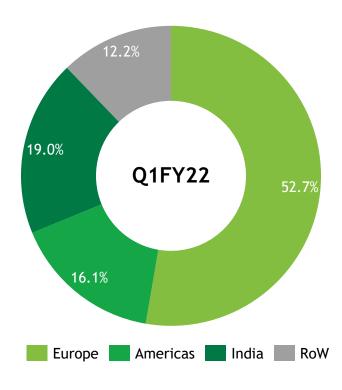
Segmental Sales



Channel Sales



Geographical Sales



Profit & Loss



Particulars (Rs in Cr)	Standalone			
	Q1FY22	Q1FY21	YoY	FY21
Sales (MT)	68,608	38,096	80%	2,27,131
Revenue from Operations	1,813	929		5,758
Realized Gain on Foreign Exchange	15	13		-18
Total Income	1,828	942	94%	5,740
Raw Material	880	420		2,452
(Increase) / Decrease in Stock	-98	-53		-149
Employee Expenses	94	70		326
Other Expenses	417	246		1,302
EBITDA	535	260	106%	1,810
EBITDA Margin	29.2%	27.6%		31.5%
Other Income	40	33		119
Unrealized Gain / (Loss)	17	-29		18
Interest & Finance Charges	2	2		10
Depreciation	104	100		406
Profit Before Tax	485	162	199%	1,531
Tax	153	40		376
Profit After Tax	331	122	172%	1,155
PAT Margin	18.1%	12.9%		20.1%

The contingent liability as of 31st March 2021 was Rs. 65.4 Cr as disclosed in our Annual Report

In Q1FY22 certain tax assessment has been completed and the liability has been crystalized at Rs. 35.7 Cr which has been included in Tax expenses in Q1FY22, as Income tax of earlier years

The balance amount will get crystalized in coming quarters and will be accordingly included in tax expenses

Net Forex Gain/(Loss)



Particulars (Rs in Cr)	Standalone		
	Q1FY22	Q1FY21	FY21
Foreign Exchange Fluctuation on Sales	15	13	-18
Foreign Exchange Fluctuation on Others	7	8	42
Total Realised Gain/(Loss) - A	22	21	24
Total Unrealized Gain/(Loss) - B	17	-29	18
Net Forex Gain/(Loss) = A + B	38	-8	42

Balance Sheet



Particulars (Rs. Cr.)	Mar'21	Mar'20
ASSETS		
Non-current assets	5,649	4,854
Property, Plant and Equipment	3,247	3,189
Capital work-in-progress	856	586
Investment Property	86	86
Other Tangible Assets	1	2
Financial Assets		
(i) Investments	1,026	712
(ii) Other Financial Assets	15	13
Income Tax Assets (Net)	70	90
Other non-current assets	348	177
Current assets	2,391	1,877
Inventories	909	580
Financial Assets		
(i)Investments	392	351
(ii) Trade Receivables	730	649
(iii) Cash and cash equivalents	34	23
(iv) Bank Balances other than (iii) above	23	22
(v) Loans	4	4
(vi) Others	35	14
Other Current Assets	264	232
TOTAL	8,040	6,731

Particulars (Rs. Cr.)	Mar'21	Mar'20
EQUITY AND LIABILITIES		
EQUITY	6,007	5,028
Equity Share Capital	39	39
Other Equity	5,969	4,989
Non-Current Liabilities	262	238
Financial Liabilities		
(i)Borrowings	1	2
(i)Other Financial Liabilities	0	0
Provisions	25	24
Deferred Tax Liabilities (Net)	204	178
Other Non-Current Liabilities	33	34
Current liabilities	1,771	1,465
Financial Liabilities		
(i) Borrowings	892	859
(ii) Trade Payables	633	361
(iii) Other Financial Liabilities	75	165
Other Current Liabilities	165	75
Provisions	5	4
TOTAL	8,040	6,731

Resilient Business Model







Long Term Debt Free Cash and Cash equivalents of Rs. 1,557 Cr as on 30th June 2021



Diversified Product Portfolio, spread across Agriculture, Industrial, Construction, Earthmoving, Mining, Port, Lawn and Garden and ATV tires



Self Reliant in Carbon Black along with Multiple sourcing arrangements for other Raw Materials



New Capex planned

BKT has built a resilient business model and is confident to withstand the near-term challenges to emerge stronger with a higher global market share

New Capex of Rs. 1,900cr



Brownfield Tire Plant

- Debottlenecking and Brownfield expansion along with addition of balancing and ancillary equipment at Bhuj
- Expansion to add ~50,000 MTPA capacity; expected completion by H2FY23
- Capex cost of up to Rs. 800cr

Carbon Black and Captive Power Plant

- Current achievable capacity at 115,000 MTPA. With successful addition of new customers, carbon black capacity is planned to be increased to 200,000 MTPA including 30,000 MTPA of high value advanced carbon material and Power Plant
- Facility will allow larger control over supply chain while fulfilling internal demand on expanded capacity of Tires and meeting increased demand from 3rd parties
- Capex cost of up to Rs. 650cr; expected completion by H1FY23

Modernization, Automation and Technology Upgradation

- Modernization, automation and technology upgradation of certain existing equipment and install automated material handling systems
- Capex to be undertaken at existing facilities at Rajasthan and Bhuj leading to improvement in quality and efficiency
- Capex cost of up to Rs. 450cr; expected to be completed by H1FY23

- Rs. 1,900cr Capex to be funded by Internal Accrual and Debt, if required
- ✓ Post Brownfield capex achievable capacity of Tire Plant will stand at 335,000 MTPA
- Embarking on new capex in Carbon Black on back of Proven quality of product coupled with strong demand for captive consumption and 3rd parties.
- Modernization capex to lead to better efficiency

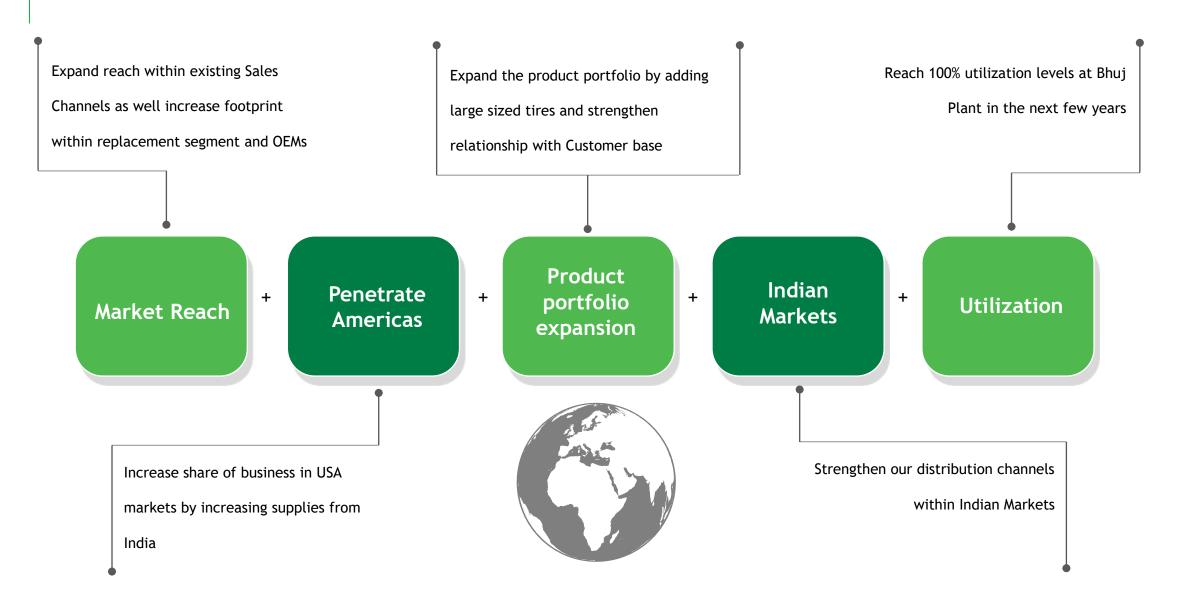
Strategy at BKT





Our Focus Area





To Serve Global OEMs...





With India Production and Global Sales



GROWING TOGETHER

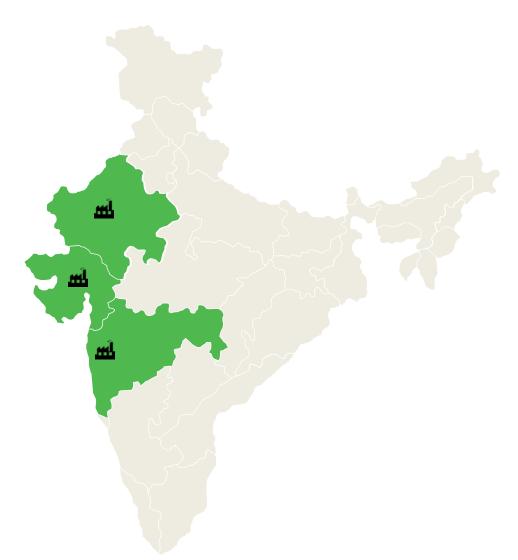
Waluj, Maharashtra

> Bhiwadi, Rajasthan

> > Chopanki, Rajasthan

> > > Bhuj, Gujarat

Mould plant, Dombivali **India**Our Manufacturing base



Balkrishna Industries – A Snapshot

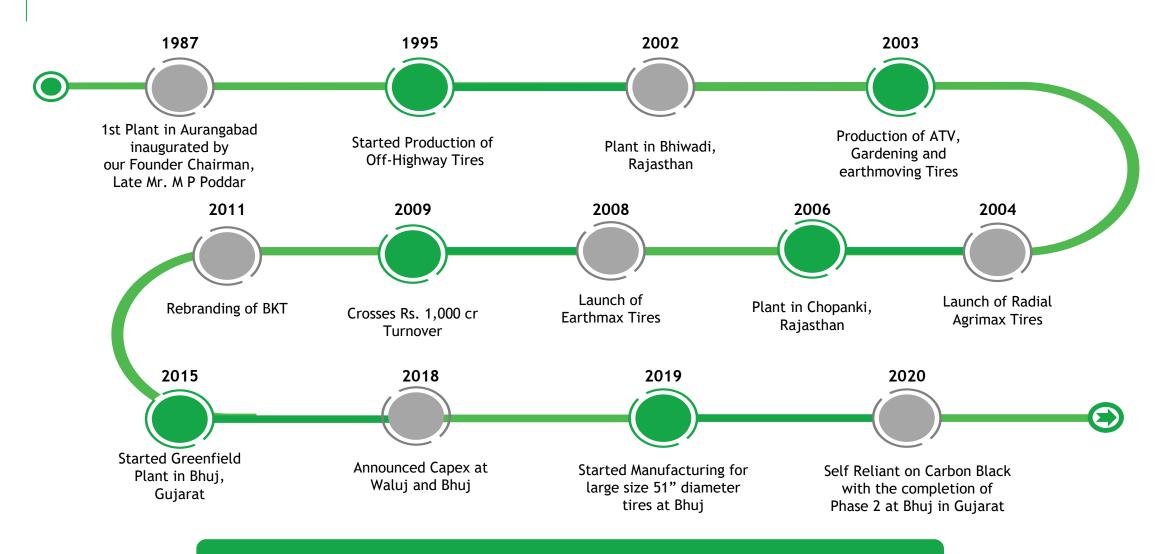






Our Strong Evolution





India's Largest Off-Highway Tire Manufacturer

BKT... at the forefront of Sustainability



- ✓ Part of electricity needs of the North India plants are being met by green energy generated through our own wind and solar projects
- ✓ In Bhuj, the Company's largest production site, the company has
 - ✓ Planted over 100,000 trees
 - ✓ Created two large water reservoirs and
 - ✓ Set up a co-generation plant for self-efficiency



'Sustainable Business Operations' is core to our Business ethos

BKT – A Strong Global Brand from INDIA





Strengthening BKT Brand: Americas





BKT is the Official and Exclusive Tire manufacturer of MONSTER JAM and its fleet of Monster Trucks - Monster Jam is a top sporting event in America

GROWING TOGETHER

Strengthening BKT Brand: Canada





BKT Continental Cup - Curling: BKT is the Title Sponsor of Continental Cup

Strengthening BKT Brand: Spain



BKT is the Official Global Partner for the Spanish Football League "La Liga"

Strengthening BKT Brand: Italy









BKT is the Title Sponsor for the ITALIAN SERIE 'B' FOOTBALL CHAMPIONSHIP - THE NEWBORN - "SERIE BKT"

Strengthening BKT Brand: France, Europe







BKT is the Sponsor for the "LIGUE de Football Professionel (LFP)" in France

Strengthening BKT Brand: EUROPE







Premium Partner of EUROLEAGUE BASKETBALL

BINITI GROWING TOGETHER

Strengthening BKT Brand: Tractor of the year (TotY) - EUROPE





SPONSORED BY



Team of 26 expert journalists in agricultural mechanization, assign the Tractor of the Year (TotY) award to the 'Best European Tractor'



Strengthening BKT Brand: Australia







BKT is the Official "OFF-HIGHWAY TIRE PARTNER" for KFC BIG BASH LEAGUE (THE AUSTRALIAN CRICKET LEAGUE)

GROWING TOGETHER

Strengthening BKT Brand: India

















Official Partner of Teams in the Cricket T20 League



Thank You

Company



Balkrishna Industries Ltd. CIN - L99999MH1961PLC012185 Mr. M S Bajaj President (Commercial) & CFO msbajaj@bkt-tires.com www.bkt-tires.com

Investor Relations Advisor

SGA Strategic Growth Advisors

Strategic Growth Advisors Pvt. Ltd.
CIN - U74140MH2010PTC204285
Mr. Shogun Jain
shogun.jain@sgapl.net
+91 77383 77756
www.sgapl.net

All images, texts and graphics contained in this document are the copyright of BKT. Permission to print hard copies of this material and to share it with interested people is granted unless otherwise provided by the Author of the document. It is forbidden to extract parts of the presentation without the express consent of the author. Balkrishna Industries Limited (BKT) cannot be held responsible for any incorrect data contained in this document. Any other form of reproduction, electronic or otherwise, as well as the application of any changes, partially or entirely, to images, texts, graphs and data is strictly prohibited without prior written permission from BKT.

Balkrishna Industries Limited (BKT) reserves itself the right to alter any details contained in the document without prior notice.