BKT

GROWING TOGETHER

Investor Presentation July 2017



Safe Harbor

This presentation and the accompanying slides (the "**Presentation**"), which have been prepared by Balkrishna Industries Limited (the "Company"), have been prepared solely for information purposes and do not constitute any offer, recommendation or invitation to purchase or subscribe for any securities, and shall not form the basis or be relied on in connection with any contract or binding commitment whatsoever. No offering of securities of the Company will be made except by means of a statutory offering document containing detailed information about the Company.

This Presentation has been prepared by the Company based on information and data which the Company considers reliable, but the Company makes no representation or warranty, express or implied, whatsoever, and no reliance shall be placed on, the truth, accuracy, completeness, fairness and reasonableness of the contents of this Presentation. This Presentation may not be all inclusive and may not contain all of the information that you may consider material. Any liability in respect of the contents of, or any omission from, this Presentation is expressly excluded.

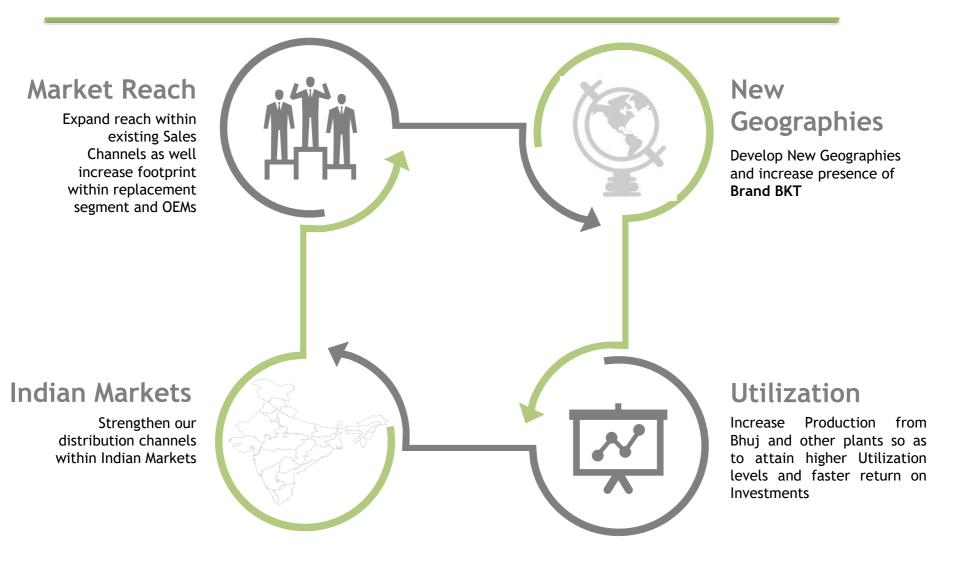
Certain matters discussed in this Presentation may contain statements regarding the Company's market opportunity and business prospects that are individually and collectively forward-looking statements. Such forwardlooking statements are not guarantees of future performance and are subject to known and unknown risks, uncertainties and assumptions that are difficult to predict. These risks and uncertainties include, but are not limited to, the performance of the Indian economy and of the economies of various international markets, the performance of the tire industry in India and world-wide, competition, the company's ability to successfully implement its strategy, the Company's future levels of growth and expansion, technological implementation, changes and advancements, changes in revenue, income or cash flows, the Company's market preferences and its exposure to market risks, as well as other risks. The Company's actual results, levels of activity, performance or achievements could differ materially and adversely from results expressed in or implied by this Presentation. The Company assumes no obligation to update any forward-looking information contained in this Presentation. Any forward-looking statements and projections made by third parties included in this Presentation are not adopted by the Company and the Company is not responsible for such third party statements and projections.





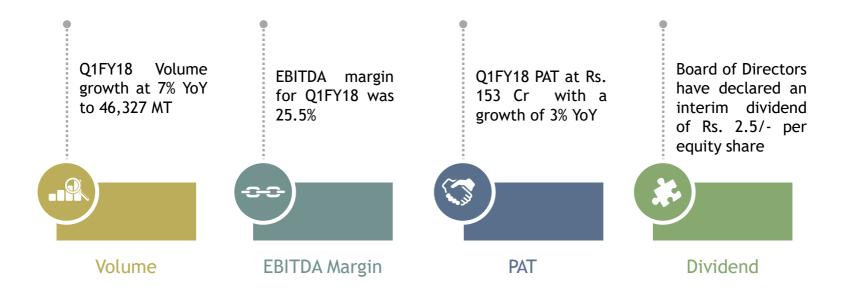


Our Focus Area





Performance Snapshot



Backward Integration

As part of a Backward integration plan to have a greater control on supply chain, Board of Directors have approved setting up of a Carbon Black project at its Bhuj Plant with an initial annual capacity of 60,000 MT at a capex of Rs.150cr



Consolidated Financial Results

	Standalone			Consolidated			
Particulars (Rs.Crs)	Q1FY18	Q1FY17	YoY %	FY17	FY16	YoY %	
Sales (MT)	46,327	43,306	7%	172,419	147,535	17%	
Revenue from Operations	1,013	942		3,784	3,289		
Realized Gain on Foreign Exchange	63	32		122	285		
Total Income	1,076	974	10%	3,906	3,575	9 %	
Raw Material	553	373		1,585	1,396		
(Increase) / Decrease in Stock	-30	12		-5	23		
Employee Expenses	59	55		257	235		
Other Expenses	219	258		815	1,034		
EBITDA	275	277	-1%	1,255	887	41%	
EBITDA Margin	25.5%	28.5%		32.1%	24.8%		
Other Income	34	34		130	109		
Interest & Finance Charges	5	7		22	39		
Depreciation	75	77		304	282		
Profit Before Tax	228	228	0%	1,059	674	57%	
Tax	75	79		342	229		
ΡΑΤ	153	149	3%	717	446	61%	
PAT Margin	14.2%	15.3%		18.4%	12.5%		



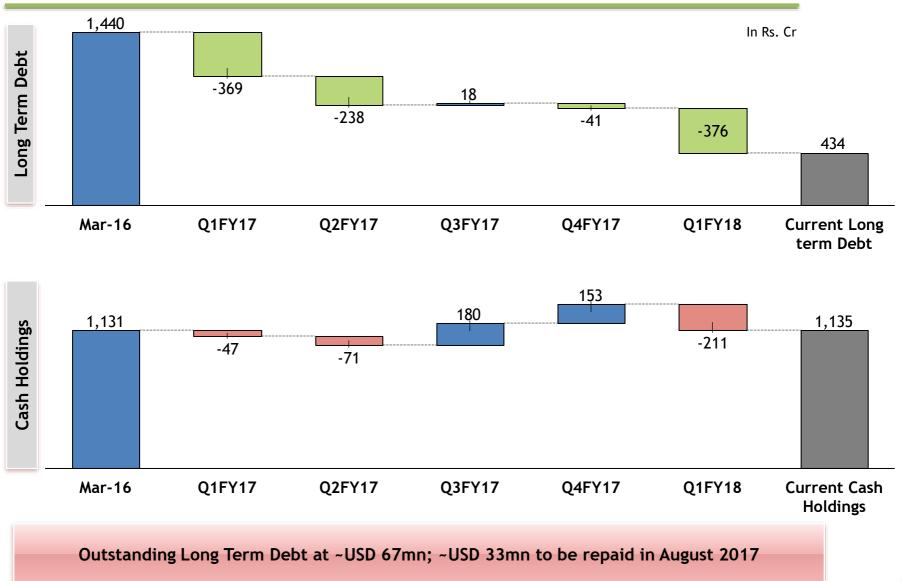
Other Income and Net Forex Gain/(Loss)

	Stand	alone	Consolidated		
Particulars (Rs. Crs)	Q1FY18	Q1FY17	FY17	FY16	
Exchange Difference Gain	58	-14	124	65	
Others	34	34	130	109	
Total Other Income	92	21	254	174	

	Standalone		Consolidated	
Particulars (Rs. Crs)	Q1FY18	Q1FY17	FY17	FY16
Foreign Exchange Fluctuation on Sales	63	32	122	285
Foreign Exchange Fluctuation on Others	5	2	15	6
Total Realised Gain/(Loss) – A	68	34	137	291
Foreign Exchange Fluctuation on Non Derivative Items	-2	-17	-2	-35
Foreign Exchange Fluctuation on Derivate Item	-8	-31	-11	-191
Total Unrealized Gain/(Loss) - B	-10	-48	-13	-226
Net Forex Gain/(Loss) = A + B	58	-14	124	65

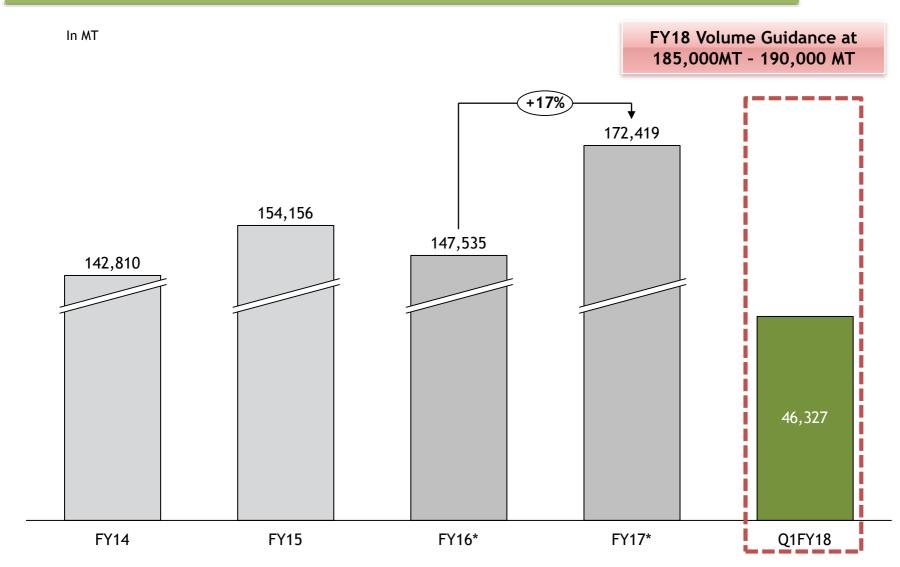


Long Term Debt Profile





Sales Profile





BKT - A Strong Indian Brand



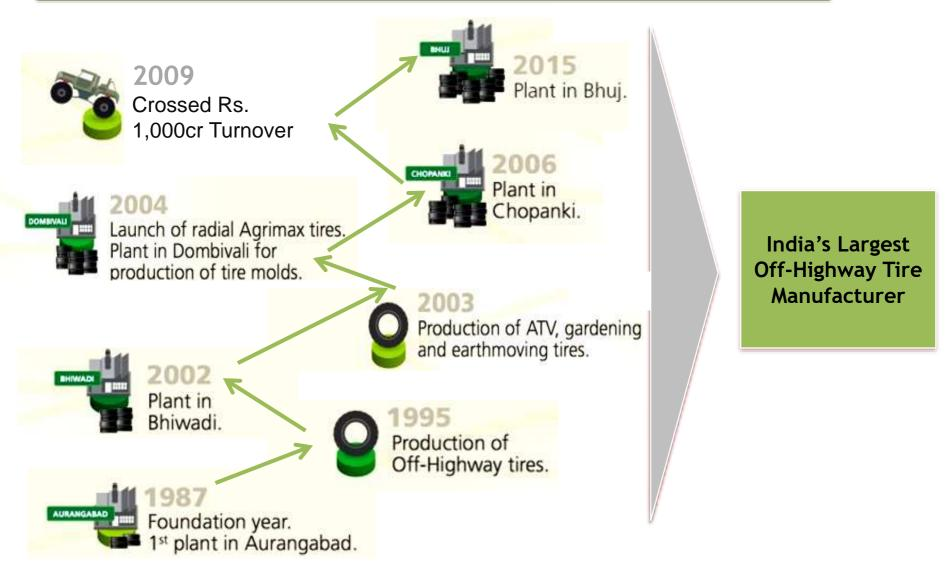


Balkrishna Industries - A snapshot



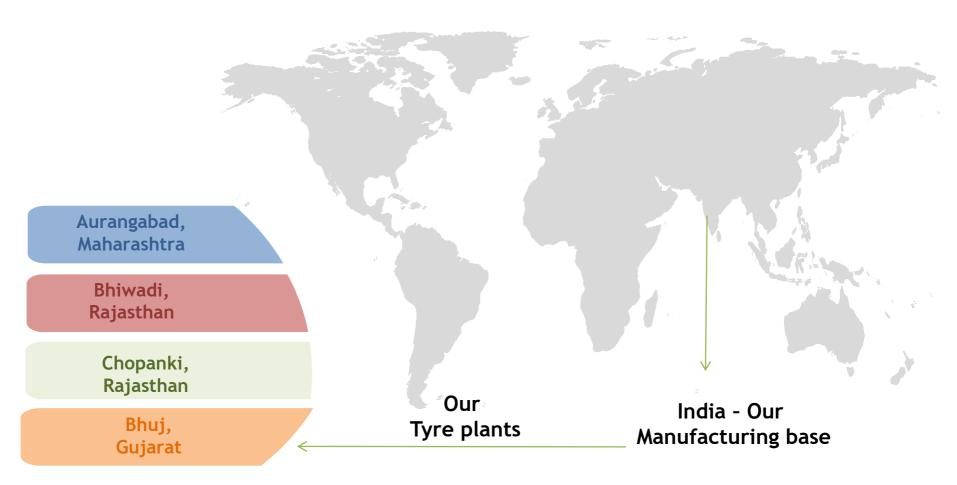


Our Strong Evolution





India Production with Global Sales -An Indian MNC



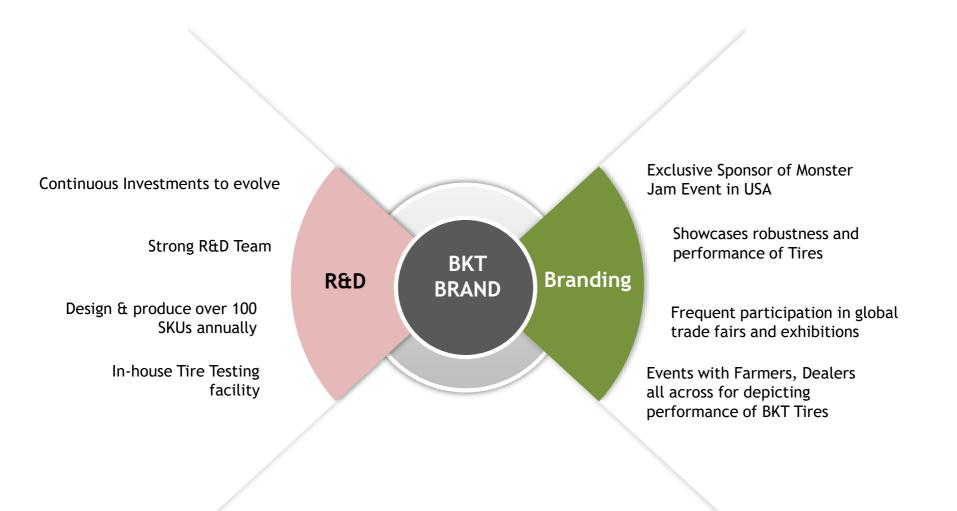


Serving Global OEMs






R&D and Branding strengthening BKT Brand





Application of our Tires





Load Haul Dump

Underground Mining

Container Handler



BKT Brand Ambassador



To help strengthen Brand BKT in India Markets





For further information, please contact:

Company :

Balkrishna Industries Ltd. CIN - L99999MH1961PLC012185 Mr. B K Bansal, Director - Finance <u>bkbansal@bkt-tires.com</u>

www.bkt-tires.com

Investor Relations Advisors :

Strategic Growth Advisors Pvt. Ltd. CIN - U74140MH2010PTC204285 Mr. Shogun Jain / Ms. Payal Dave <u>shogun.jain@sgapl.net</u> / <u>payal.dave@sgapl.net</u> +91 77383 77756 / +91 98199 16314 <u>www.sgapl.net</u>